

# **Coefficients of Friction Fixture COF Series**

Designed for coefficients of friction (COF) test of film and paper Automatically calculates Static and Ave. Kinetic COF by the supplied software Complies with a part of ISO and JIS standard




Horizontal Type: COF2-2N





Vertical Type: COF-10N-V



(Paper)

-ISO 8295:1995 Plastics -Film and sheeting-Determination of the coefficients of friction (Partly) (When COF2-2N or COF-2N-V is used) (Corresponding Japanese standard: JIS K7125:1999)

-JIS P8147:2010 Paper and board-Determination of the static and kinetic coefficients of friction (Partly) (When COF2-10N orbCOF-10N-V is used)



How to install test sample (COF2-2N)				
Fix the sample to the table.	Adhere the sample to the weight.	Hook the cord of weight to the attachment of force gauge. (*1)		

<sup>\*1</sup> The supplied standard attachment A-1 of force gauge is used.

Main Function of the Supplied Software				
Basic operation	-Save graphs automatically It enables automatic graphing and data saving by using trigger functionSwitch graphs with plural tabs The recorded graphs can be displayed in plural tabsAdd notes Notes can be inserted at desired points on the graph.	The Last Staples LIM Price Last Staples Clark Fig.  START STOP START START STOP START START STOP START START STOP START		
Advance operation	-Overlay graphs  Max. 5 graphs can be overlaid. It can be printed and output in desired format.  It allows you to print or output overlaid data in desired format.  -Zoom graph  Simply click and drag to specify an area to zoom-in. The Max, Min, and Ave. values of the selected area are displayed. It allows you to print or output in desired format.	OF SECOND		
Display	-Automatically calculate the COF The Static and Ave. Kinetic COF can be automatically calculated by input the weight of weightDisplay statistics The Max, Min, and Ave. values can be displayedInput comments Notes such as testing conditions up to 198 characters can be input.	STATISTICS   Recording Rate   0.0005   sec   Max   1.54   N   Min   1.27   N   Average   1.385   N   Data Count   Static COF   0.1795   Ave Kinetic COF   0.1412   Sled Weight   1000,000   g		
Output	-Print test results Prints out in A4 or letter sizeOutput data The data can be output in Word, Excel, and PDF format. Graph is attached as an image file.	The control		



Specifications				
Туре	For film		For paper	
	Horizontal type	Vertical type	Horizontal type	Vertical type
Model	COF2-2N	COF-2N-V	COF2-10N	COF-10N-V
Weight of weight	200g (Approx. 2N)		1000g (Approx. 10N)	
Sample thickness	Max. 1.5mm			
Stroke	Max. 150mm			
Dimensions	See [Dimensions]			
Table weight	Approx. 2.0kg	Approx. 1.9kg	Approx. 2.0kg	Approx. 1.9kg
Compatible test stands *1		EMX series		EMX series
	MH2-500N	MX2 series	MH2-500N	MX2 series
		MX series		MX series
Compatible force gauge *1	Digital force gauge ZTS/ZTA series			
Accessory	Graphing software Force Recorder Standard COF ver.			

<sup>\*</sup> Weight of the attachment is also applied as a load on the force gauge. Consider it when selecting the capacity of a force gauge.

<sup>\*1</sup> Contact us for compatibility of other models of test stands and force gauges.

Specifications of the supplied software			
Data transferring speed	Max. 2000 data / sec (2000Hz)		
Recording data point	Max. 7.2 million		
Functions	Graph overlaying function, Capture function, Graph scaling, Automatic calculation of COF, Statistics output, Point marking		
Graph recording	Trigger function		
Edit	Comment, Add notes, Borderline function		
Output	Printing (A4, letter size), CSV, Word, Excel, PDF		
os	Windows 7/8/8.1/10		
Hardware	CPU: Pentium4(1GHz or more) or more is recommended.  Memory: 2GB or more is recommended.  Hard disk (data storage area): 10GB or more is recommended.		
Plat form	.NET Framework4.6 or later		
Execute environment	Microsoft Internet Explorer 6 or later Windows installer 3.1 or later		
Image size	Resolution 1024×768 pixel or more		
Connection port	USB1.1, USB2.0 connecor  * Operation in USB 3.0 has not been varified.		

<sup>\*</sup> Some old versions of Excel show data up to 65,531 only.

<sup>\*</sup> The supplied standard attachments A-1, S-1, or SR-1 is recommended for COF test.

<sup>\*</sup> The testing results by horizontal type and vertical type may be different. Please compare the results by using the same type product.



#### **Examples of Product Configuration COF2-2N**

Example 1 Code: 1C2003A

Coefficients of friction test according to a part of **JIS K 7125:1999** and **ISO 8295:1995** by using horizontal type test stand and optional attachment.

Digital Force Gauge: ZTS-5N Motorized Test Stand: MH2-500N Optional Attachment: COF2-2N

Optional Cable: CB-528

#### **Examples of Product Configuration COF-2N-V**

Example 1 Code: 1C2004A

Coefficients of friction test according to a part of JIS K 7125:1999 and ISO 8295:1995 by using vertical type test stand and optional attachment.

Digital Force Gauge: ZTS-5N Motorized Test Stand: MX2-500N Optional Attachment: COF-2N-V

Optional Cable: CB-528

#### **Examples of Product Configuration COF2-10N**

Example 1 Code: 1C2005A

Coefficients of friction test according to a part of **JIS P 8147:2010** by using horizontal type test stand and optional attachment.

Digital Force Gauge: ZTS-50N Motorized Test Stand: MH2-500N Optional Attachment: COF2-10N

Optional Cable: CB-528

#### **Examples of Product Configuration COF-10N-V**

Example 1 Code: 1C2006A

Coefficients of friction test according to a part of **JIS P 8147:2010** by using vertical type test stand and optional attachment.

Digital Force Gauge: ZTS-50N Motorized Test Stand: MX2-500N Optional Attachment: COF-10N-V

Optional Cable: CB-528



COF2-2N Example 1 Image



COF2-2N-V Example 1 Image

<sup>\*</sup> Refer to the specification of each product for details.

<sup>\*</sup> Product configuration varies depending on the shape and characteristic of the sample, and measurement conditions.

<sup>\*</sup> The recommended capacity of force gauge varies depending on the expected force to be loaded.



Related Products				
Film Grip FC-21/20/40/21U/41U/21UQ	Cam Grip <b>GR-30/2000</b>	Fixture for Film Sticking Test TKS-20N/250N		
Ideal for gripping thin samples such as film. A wide range of product models are available to fit your needs.	Ideal for gripping thin and rectangle shaped samples such as paper and sheet.	Designed for sticking test of thin samples such as film.		

## (Separate model without software, and weight only are available to meet your needs.)

(				
Table + Weight Model				
Туре	For film		For paper	
	Horizontal type	Vertical type	Horizontal type	Vertical type
Model	COF2-2N-J	COF-2N-V-J	COF2-10N-J	COF-10N-V-J
Weight of weight	200g (Approx. 2N)		1000g (Approx. 10N)	
Weight Model				
Туре	For film		For paper	
	Horizontal type	Vertical type	Horizontal type	Vertical type
Model	COF2W-2	COFW-2-V	COF2W-10	COFW-10-V
Weight of weight	200g (Approx. 2N)		1000g (Approx. 10N)	

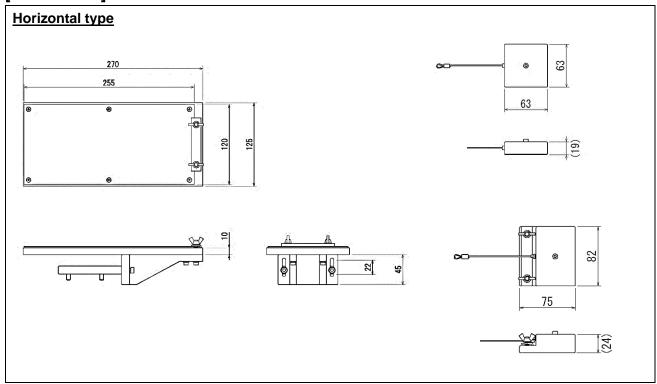
## **Customized Applications**

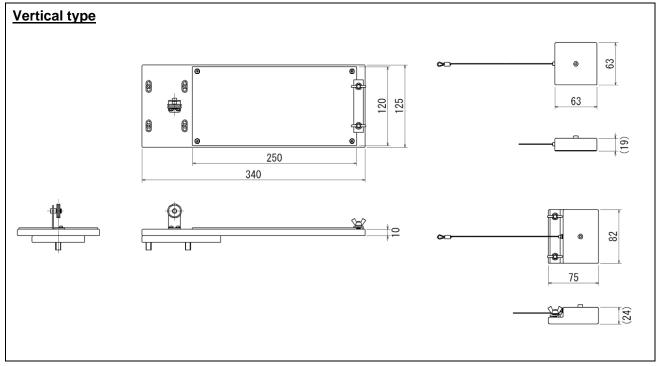
-ASTM D1894-14 Standard Test Method for Static and Kinetic Coefficients of Friction of Plastic Film and Sheeting (Partly)

<sup>\*</sup> The customized model enables you to carry out COF test according to a part of ASTM standard. Contact us for details.



# [Dimensions]





Unit: mm



## [Cautions]

- Information in this document is subject to change without prior notice.
- This document is product descriptions and handling precautions, and do not guarantee various characteristics or safety.
- This product is designed for force measurement purpose only.
- Do not copy and use this content without authorization.
- A force gauge (sold separately) is required to use this product.
- Some samples may not be suitable to measure with this product.

# SHRADDHA IMPEX Authorized Distributor

Email: shraddhaimpex@gmail.com / sales@shraddhaimpex.net

Web: www.shraddhaimpex.net

Contact: +91 9819530352 / +91 8591279918