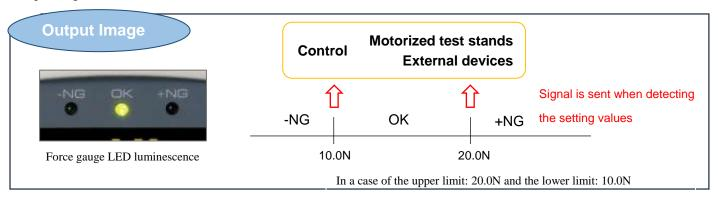
Force Gauge ZT series Application Examples

Digital force gauge ZTS/ZTA series is equipped with various functions to realize more efficient and more advanced measurements.

ZTS/ZTA series mutual functions

Function1.Comparator Output -

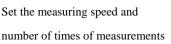
ZT series is able to set an upper limit value and a lower limit value. The information in the setting range or not is output depending on the set values.



<u>Setting measuring speed and measuring times and applying specific force are</u> available



Set the applied force on the force gauge





The automatic measurement is started at the setting force, speed and numbers of times of measurements after pushing the button.

Connecting ZT series with a buzzer or a warning lamp is possible to detect a force abnormality when the applied force is over the upper limit. It is useful function for early abnormality detection.



When applied force is over 100N, Light or Buzz

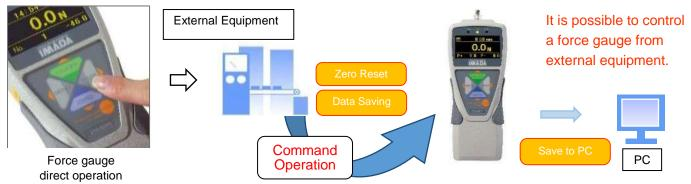
ETC

Function 2. External Contact Point Function


ZT series is equipped with the external contact point input function.

This function activates the Zero Reset function for force values or the Send function which saves data when the external devices input the contact point.

In other words, ZT series can be controlled from external devices not only from the equipped buttons.



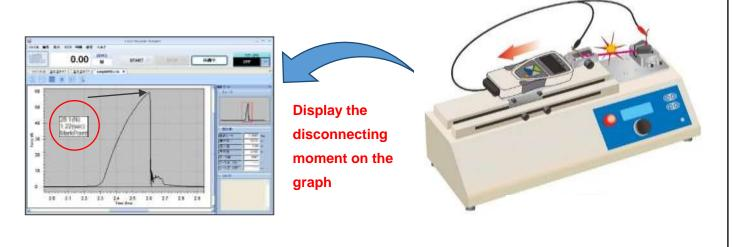
It makes measurements easy under involving sample scattering possibilities situations measurements or narrow space situations.



<u>Function3. Mark Point Input Function</u>

ZT series is equipped with Mark Point Function.

For example, the moment that the switch turns on or off can be seen on the graphing software. Besides, the disconnect moment is also displayed as a graph when the both end of a conductive sample such as wire connect with a special cable.



ZTA series limited function

Function 4. Capture 2 peak values at one measurement

ZTA series is equipped with 2 peak values saving function.

The function efficiently activates for the value rapid change even though the movement is small as a switch clicking. It makes speedy measurements and improves the measuring work efficiency.

A General Switch Clicking Test ZTA series The peak of whole measurement 3 The clicking value= capturing necessary force **2** (**N**) The force value rapidly increases A switch with the continuous press after the Repulsion force (force switch movable ↑The example photo of value) decreases after area. switch clicking test the switch clicking

Function 5. Automatic Displacement Reset Function -

ZTA series is equipped with the automatic displacement reset function. It resets displacement when the force reaches the setting force.

0.1

0.2

Displacement (mm)



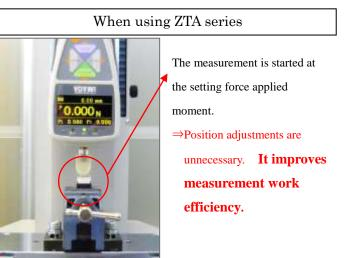
When not using ZTA series

The force value changing

A manual displacement reset is required at the touching sample position.

0.0

⇒Start position adjustments are necessary.

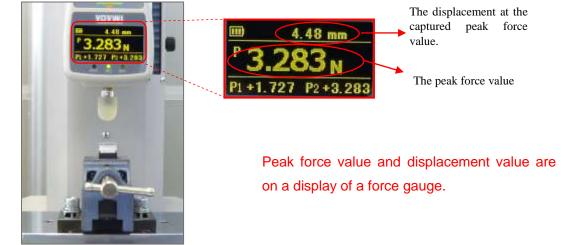


0.3


0.4

Function 6. Capture Force/Displacement Peak Values

ZTA series can save the peak force value and the displacement at the same time.



Using function 5 & 6 together realizes easier checking of force-displacement relationships



Measurement Results



The peak force value and the displacement at the same time.

Force-displacement measurements are realized with easy measurement operation and checking result

Please feel free to contact us for necessary devices / how to set up +81-(0)532-33-3288

SHRADDHA IMPEX Authorized Distributor

Email: shraddhaimpex@gmail.com / sales@shraddhaimpex.net

Web: www.shraddhaimpex.net

Contact: +919819530352 / +918591279918